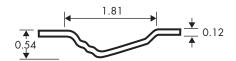
5 PANEL MOLDED DOORS



SMOOTH

6'8" BEAD AND COVE





Bead and Cove profile

HOLLOW CORE DOOR

- 1-3/8" and 1-3/4" hollow core
- Fingerjoint or Fiberwood stiles
- Wood rails available

SOLID CORE DOOR

- 1-3/8" and 1-3/4" solid core
- Gives solid feel with sound reduction
- All wood construction
- Available in particle board core

Sizes Available					
Dimensions	Availability	Panels			
1'0" x 6'8"	Х	5			
1'2" x 6'8"	Х	5			
1'3" x 6'8"	Х	5			
1'4" x 6'8"	Х	5			
1'6" x 6'8"	Х	5			
1'8" x 6'8"	V	5			
2'0" x 6'8"	V	5			
2'2" x 6'8"	Х	5			
2'4" x 6'8"	V	5			
2'6" x 6'8"	V	5			
2'8" x 6'8"	V	5			
2'10" x 6'8"	V	5			
3'0" x 6'8"	V	5			

NOTE: Items designated with an X are cut from larger size skins.

Items designated with a √ are available for order. NA for Not Available.





5 PANEL MOLDED DOORS

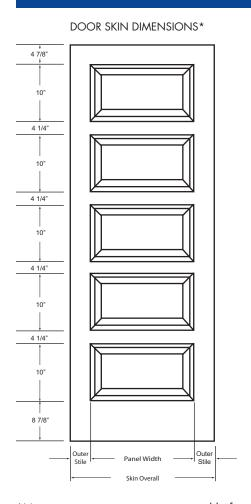
SMOOTH 6'8" B/C



SOLID CORE CONSTRUCTION

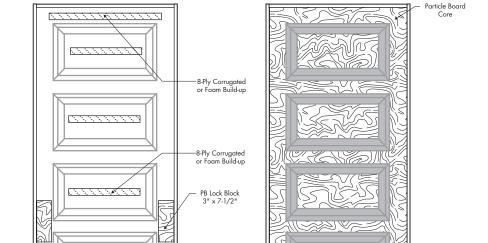
Standard Dimensions

HOLLOW CORE CONSTRUCTION



*Measurements are approximate and before any required trim or adjustments for customer specifications

Skin Size	Skin Overall	Panel Width	Center Stile	Outer Stile
1'0" x 6'8"	1'0-3/8"	5-7/8"	NA	3-1/4"
1'2" x 6'8"	1'2-3/8"	8-7/8"	NA	2-3/4"
1'3" x 6'8"	1'3-3/8"	8-7/8"	NA	3-1/4"
1'4" x 6'8"	1'4-3/8"	8-7/8"	NA	3-3/4"
1'6" x 6'8"	1'6-3/8"	10-1/4"	NA	4-1/16"
1'8" x 6'8"	1'8-3/8"	10-1/4"	NA	5-1/16"
2'0" x 6'8"	2'0-3/8"	1'3-3/4"	NA	4-5/16"



Smooth skin faces are paint grade only. All measurements are approximate. All door facings are nominal 1/8" thick. Type 2 glue bond standard.

_ Rails 1-1/8" x 1-1/8

Skin Size	Skin Overall	Panel Width	Center Stile	Outer Stile
2'2" x 6'8"	2'2-3/8"	1'7-3/4"	NA	3-5/16"
2'4" x 6'8"	2'4-3/8"	1'7-3/4"	NA	4-5/16"
2'6" x 6'8"	2'6-3/8"	1'9-3/4"	NA	4-5/16"
2'8" x 6'8"	2'8-3/8"	1'11-3/4"	NA	4-5/16"
2'10" x 6'8"	2'10-3/8"	2'1-3/4"	NA	4-5/16"
3'0" x 6'8"	3'0-3/8"	2'1-3/4"	NA	5-5/16"

Note: A standard 2-1/8" bore diameter will require a minimum stile measurement of 3-11/16" to allow for a 2-3/8" backset. A standard 2-1/8" bore diameter will require a minimum stile measurement of 4-1/16" to allow for a 2-3/4" backset.

Rails 1-1/8" x 1-1/8"